

School-Parents Engagement & Communication Session (SPECS)

2 February 2024

A warm welcome to Parents/Guardians of Primary 3D







Our teachers & Communication Platforms



Our Year Head and Asst Year Head





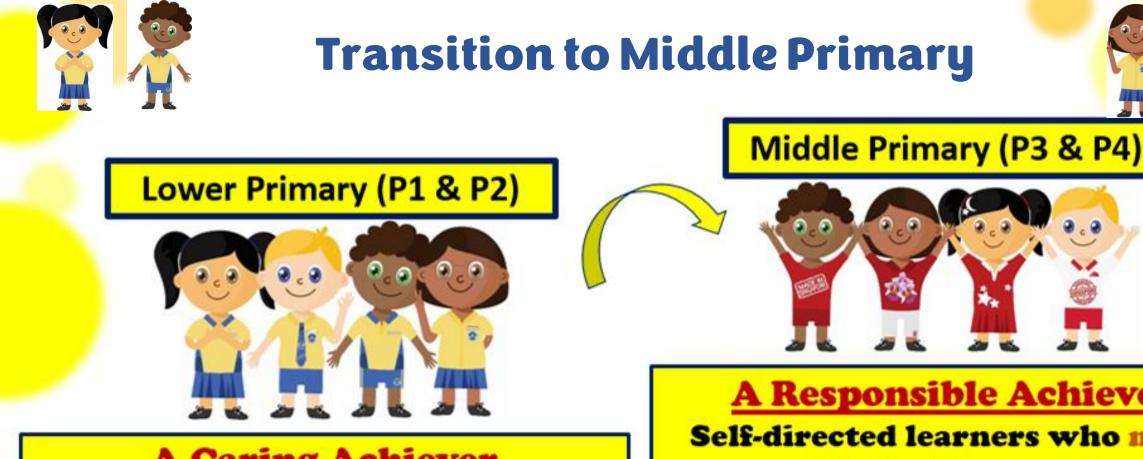
C4RE Teachers of <u>3 Diligent</u>



Names of your child's subject teachers have been indicated in the Introductory Letter sent to parents in the first week of Term 1.

P3 learning experiences





A Caring Achiever

Caring individuals who have a good sense of self awareness and are able to build positive relationships through care and respect.

A Responsible Achiever

Self-directed learners who make responsible decisions and are able to collaborate in harmony.





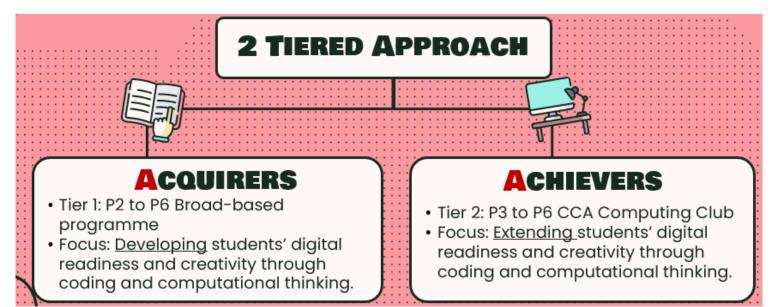
WSPS alignment to paradigm shift



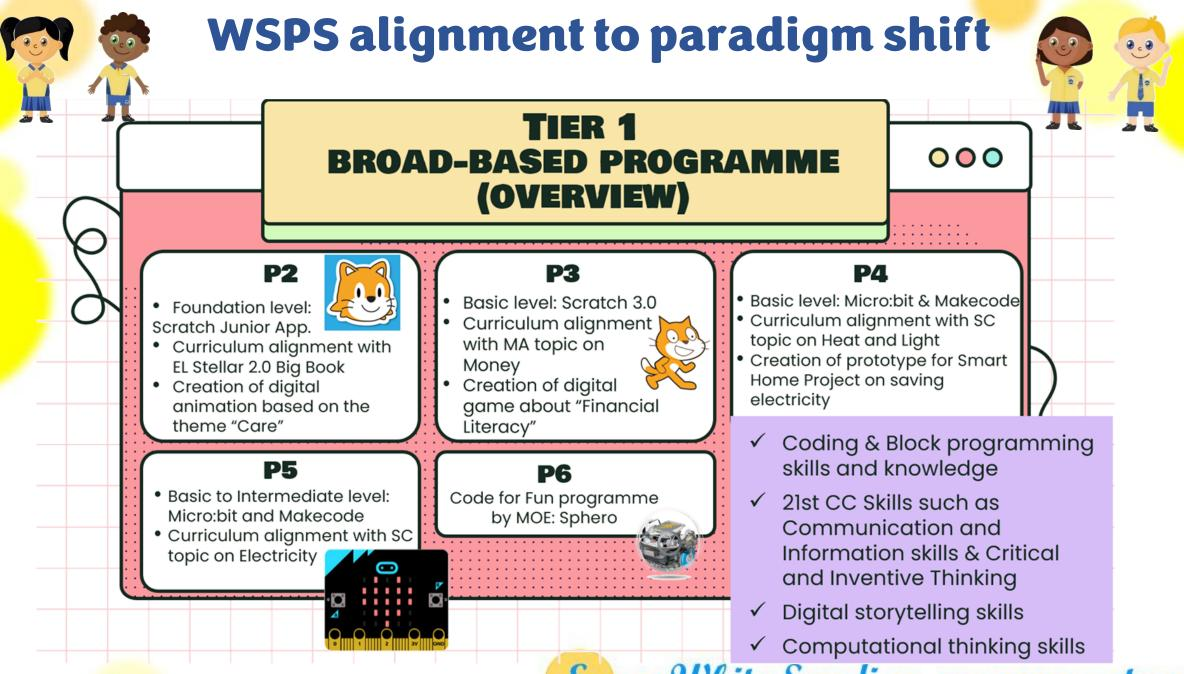
Applied Learning Programme

Our Objective:

With ALP, we aim to nurture White Sandians to be creative problem solvers with computational thinking skills.









Students in action

PRIMARY 2 Applied Learning Programme

CREATING ANIMATIONS



P3 Applied Learning Programme



Creating games using Scratch 3.0









WSPS alignment to paradigm shift

Learning for Life Programme (LLP)

- Focuses on Heritage Art
- Students see the relevance of art in their own lives and appreciate its significance in the societal and cultural aspects of society.
- Students **communicate and express their ideas confidently** using both visuals and appropriate art vocabulary.
- Students **apply their art learning in authentic settings** to make a positive impact on others.

Primary 3 Chinese Brush Painting













P3 Learning Journeys



Swimsafer Programme

- Hort Park Learning Journey
- Thow Kwang Pottery Jungle Learning Journey

More details will be shared via PG nearer the date of programme













Holistic development through CCA

ABILITIES

|Logical & Analytical Thinking | |Critical Thinking | Creative Thinking |

SKILLS

|Problem Solving| |Leadership| |Social| |Emotional| |Communication| |Technology|

> VALUES |Social||Ethical||Recreational|



...



Holistic development through CCA





Discover their interests and talents

Provide opportunities to socialise

Build their character and strength



Gifted Education Programme (GEP) Screening Exercise



Intent:

- To further develop pupils who are intellectually gifted
- These selected pupils will be studying P4 6 in another primary school under this programme.

The Screening Exercise is a tool for identifying these pupils who are intellectually gifted thus there is *no need for advance preparation*.

Stage	Date	Participants
GEP Screening Exercise	August	All Primary 3 pupils enrolled in
		government and government-aided
		schools
GEP Selection Exercise	October	Primary 3 pupils shortlisted after the GEP
		Screening Exercise



Assessment matters





Promoting the Joy of Learning



Since 2023, mid-year examination for all levels have been removed and replaced with weighted assessments.

Level	Term 1	Term 2	Term 3	Term 4
P3	Weighted Assessment			Semestral Assessment
	10%	15%	15%	60%





Promoting the Joy of Learning



Modes of assessment for Weighted Assessment

Subject	Modes of assessment
English	Speaking
Mathematics	Math Journal
Science	MCQ and Performance Task
Mother Tongue	Reading and Speaking
Languages	





A learner-oriented classroom environment GROW with Me!



We can set goals for anything we hope to achieve!

Start setting S.M.A.R.T Goals today!





Using positive language Can help to reduce conflict, improve communication among friends. It will also help you to increase selfconfidence and curb negative feelings. Practise it often!



Let us start writing our success stories by practising the Growth Mindset!

A learner-oriented classroom environment GROW with Me!



A great way to use the power of yet into all that you do is to identify where you're using the word 'can't'.

All you need to do is to add the word 'yet' on the end and you have just Change your mindset!



Every White Sandian, a success story



Gratitude is showing appreciation for what we have. People who express gratitude daily are happier than others.

So start saying "Thank You", appreciate the people around you and pay attention to the good things! Let us start writing our success stories by practising the Growth Mindset!

Encouragement for your child

Say This

Not That 🔢

"I can see you worked so hard on this!"	"You are so smart!"	
"It seems like it's time to try a new strategy."	"It's okay. Maybe you're just not cut out for this!"	
"I like watching you do that."	"You're a natural at that!"	me mples!
"It looks like that was too easy for you. Let's find you something challenging so your brain can grow."	"That's right! You did that so quickly and easily; great job!"	
"That's not right. You don't understand this yet. What strategies can you try to understand it better?"	"That's not right. Are you paying attention in class? It seems like you're not even trying."	
"That was really hard. Your effort has paid off! Next time you'll be ready for this kind of challenge!"	"That was really hard. I'm so glad it's over and you don't have to do that again."	





A learner-oriented classroom environment Class Expectations





A learner-oriented classroom environment Class Expectations



A learner-oriented classroom environment Class Expectations



A learner-oriented classroom environment First Days of School Experiences



A learner-oriented classroom environment Class Identity

Come on let's rally together We care and we'll help each other We, together! We can be stronger 3 – DILIGENT! With friends we admire!

Let's aim for the stars go higher We'll light up the sky shine brighter We, together! We will try harder 3 – DILIGENT! Resilient forever!



Every White Sandian, a succes

Home-school partnership



SCHOOL VALUES: RALLYING TOGETHER

What we have shared with your child...



STOP AND

BEFORE YOU AC

STOP!

- CALM YOUR BODY.
- COUNT TO 10.
- TAKE SLOW AND DEEP BREATHS.
- TAKE A BREAK IF YOU NEED ONE.

THINK!

- WHAT IS THE PROBLEM?
- WHAT ARE THE OPTIONS?
- HOW COULD I HANDLE THIS DIFFERENTLY?

ACT!

- DO WHAT IS BEST FOR YOU AND OTHERS.
- BE SAFE AND RESPONSIBLE.

SCHOOL VALUES: RALLYING TOGETHER


Hurtful behaviour 1: Hitting or pushing others around





SCHOOL VALUES: RALLYING TOGETHER

Hurtful behaviour 2: Leaving someone Out on Purpose:





SCHOOL VALUES: RALLYING TOGETHER MAKING CHOICES Hurtful behaviour 3: Name calling

> You **MUST NOT** call any one names.





SCHOOL VALUES: RALLYING TOGETHER MAKING CHOICES Hurtful behaviour 4: Sending hurtful message





SCHOOL VALUES: RALLYING TOGETHER **MAKING CHOICES** Who to go to for help? Discipline teachers and Mr Peh P1 to P3 P1 to P6 P4 to P6

Mr Peh

Mdm Azimah

Mrs Bay

What parents can do? * To reinforce what was taught in school

- Making choices Traffic Light (Stop, Think, Act/Do); Every choice we make will inevitably have some kind of consequence.
- Be an upstander for self and others Tell the person to stop what he/she is doing; Share reason(s) and feelings – I do not like it / I'm hurt
- Seek help from a trusted adult Teacher, YHs, Discipline Teachers, Counsellor and parents

*

What parents can do?

To manage hurtful behaviours

- Stay calm; Manage your own feelings first (Very often, we tend to forget)
- Assure your child that you will see to their safety
- Gently elicit the story from your child
- Assess the severity Can you support your child to act first without your direct involvement?
- If it is too much for your child to manage, get in touch with the C4RE Teachers, YHs or Discipline Teachers

What parents can do? To manage online hurtful behaviours

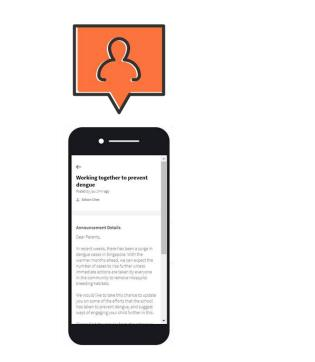
Collect data and take screenshots of all offending screens


A

☆

- Help your child block the offender
- Get in touch with the C4RE Teachers, YHs or Discipline Teachers
- If you notice that your child has a Chatgroup, without the presence of a trusted adult, do alert the C4RE Teachers.

Communication platforms







Parent Gateway Student Handbook



Communication platforms

 Email of C4RE Teachers ong_li_ping_amy@moe.edu.sg liew_guan_jie@moe.edu.sg yeo_kheok_seng@moe.edu.sg 	School Contact Details• General Office : 6922 9100• Staffroom 1 : 6922 9124• Staffroom 2 : 6922 9125	
Other modes of communication ClassDojo 	Do take note that you may not receive a reply immediately. For urgent matters, please call General Office directly.	





