Every White Sandian, a success story

School-Parents
Engagement &
Communication
Session
(SPECS)

2 February 2024

A warm welcome to Parents/Guardians of Primary 4E



Our teachers & Communication Platforms

Our Year Head and Asst Year Head



C4RE Teachers of 4 Excellent



Names of your child's subject teachers have been indicated in the Introductory Letter sent to parents in the first week of Term 1.

P4 learning experiences

Middle Primary Level Outcome

Self-directed learners who make responsible decisions and are able to collaborate in harmony.



A learner-oriented classroom environment GROW with Me!



We can set goals for anything we hope to achieve!

Start setting S.M.A.R.T Goals today!





Using positive language can help to reduce conflict, improve communication among friends. It will also help you to increase self-confidence and curb negative feelings. Practise it often!



Let us start writing our success stories by practising the Growth Mindset!

A learner-oriented classroom environment GROW with Me!



A great way to use the power of yet into all that you do is to identify where you're using the word 'can't'.

All you need to do is to add the word 'yet' on the end and you have just Change your mindset!





Gratitude is showing appreciation for what we have. People who express gratitude daily are happier than others.

So start saying "Thank You", appreciate the people around you and pay attention to the good things!



Let us start writing our success stories by practising the Growth Mindset!



P4 Learning Journeys

- ✓ Outdoor education learning experience
- ✓ Traffic Games (Road Safety Park)
- ✓ Museum-based Learning Journey
- ✓ "Harmony in Diversity Gallery"
 Learning Journey

More details will be shared via PG nearer the date of programme







Assessment matters



Promoting the Joy of Learning



Since 2023, mid-year examination for all levels have been removed and replaced with weighted assessments.

Level	Term 1	Term 2	Term 3	Term 4
P4	Weighted Assessment			Semestral Assessment
	10%	15%	15%	60%





Promoting the Joy of Learning



Modes of assessment for Weighted Assessment

Subject	Modes of assessment
English	Speaking
Mathematics	Math Journal
Science	MCQ and Performance Task
Mother Tongue Languages	Reading and Speaking



A learner-oriented classroom environment GROW with Me!



We can set goals for anything we hope to achieve!

Start setting S.M.A.R.T Goals today!





Using positive language can help to reduce conflict, improve communication among friends. It will also help you to increase self-confidence and curb negative feelings. Practise it often!



Let us start writing our success stories by practising the Growth Mindset!

A learner-oriented classroom environment GROW with Me!



A great way to use the power of yet into all that you do is to identify where you're using the word 'can't'.

All you need to do is to add the word 'yet' on the end and you have just Change your mindset!





Gratitude is showing appreciation for what we have. People who express gratitude daily are happier than others.

So start saying "Thank You", appreciate the people around you and pay attention to the good things!



Let us start writing our success stories by practising the Growth Mindset!



Encouragement for your child

Say This	Not That 11
"I can see you worked so hard on this!"	"You are so smart!"
"It seems like it's time to try a new strategy."	"It's okay. Maybe you're just not cut out for this!"
"I like watching you do that."	"You're a natural at that!" "That's right! You did that so quickly and
"It looks like that was too easy for you. Let's find you something challenging so your brain can grow."	"That's right! You did that so quickly and easily; great job!"
"That's not right. You don't understand this yet. What strategies can you try to understand it better?"	"That's not right. Are you paying attention in class? It seems like you're not even trying."
"That was really hard. Your effort has paid off! Next time you'll be ready for this kind of challenge!"	"That was really hard. I'm so glad it's over and you don't have to do that again."



A learner-oriented classroom environment Building Our Class Identity

Our Class Cheer

Hey 4E, You so fine, **You s**o fine, 4E 4E Hey 4E, You so fine, You so fine, 4E 4E Give me a B, B! Give me a E, E! Give me a S, S! Give me a T, T! What is that? **BEST!** 4E, 4E, DO OUR BEST!



A learner-oriented classroom environment Building Our Class Identity

Our Class Cheer



Hey 4E, You so fine,
You so fine, 4E 4E
Hey 4E, You so fine,
You so fine, 4E 4E
Give me a B, B!
Give me a E, E!
Give me a S, S!
Give me a T, T!
What is that?
BEST!
4E, 4E, DO OUR BEST!



A learner-oriented classroom environment Class Expectations

1 Raise my hand to speak.



2 Listen when someone is talking.



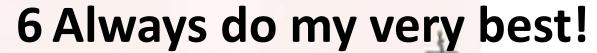
3 Use encouraging words.



4 Be Respectful of others.



5 Complete all my work on time.












A learner-oriented classroom environment First Days of School/ Term 1 learning experiences

Our First Days of School








A learner-oriented classroom environment First Days of School/ Term 1 learning experiences

Our First Days of School







A learner-oriented classroom environment Exemplary students' work



A learner-oriented classroom environment Exemplary students' work











Every White Sandian, a success story

A learner-oriented classroom environment Exemplary students' work











Every White Sandian, a success story

Home-school partnership

MAKING CHOICES

What we have shared with your child...

STOP AND

BEFORE YOU A

STOP!

- CALM YOUR BODY.
- COUNT TO 10.
- TAKE SLOW AND DEEP BREATHS.
- TAKE A BREAK IF YOU NEED ONE.

- WHAT ARE THE OPTIONS?
- HOW COULD I HANDLE THIS DIFFERENTLY?

- DO WHAT IS BEST FOR YOU AND OTHERS.
- BE SAFE AND RESPONSIBLE.

OMAKING CHOICES


Hurtful behaviour 1: Hitting or pushing others around





01 MAKING CHOICES

Hurtful behaviour 2: Leaving someone Out on Purpose:











OMAKING CHOICES

Hurtful behaviour 3: Name calling

> You **MUST NOT** call any one names.












O MAKING CHOICES

Hurtful behaviour 4: Sending hurtful message





MAKING CHOICES

Who to go to for help?

Discipline teachers and Mr Peh

P1 to P3



Mdm Azimah

P1 to P6



Mr Peh



P4 to P6



Mrs Bay





What parents can do?

To reinforce what was taught in school

- Making choices Traffic Light (Stop, Think, Act/Do);
 Every choice we make will inevitably have some kind of consequence.
- Be an upstander for self and others Tell the person to stop what he/she is doing; Share reason(s) and feelings – I do not like it / I'm hurt
- Seek help from a trusted adult Teacher, YHs,
 Discipline Teachers, Counsellor and parents





What parents can do?

*

To manage hurtful behaviours

- Stay calm; Manage your own feelings first (Very often, we tend to forget)
- Assure your child that you will see to their safety
- Gently elicit the story from your child
- Assess the severity Can you support your child to act first without your direct involvement?
- If it is too much for your child to manage, get in touch with the C4RE Teachers, YHs or Discipline Teachers





What parents can do?




- To manage online hurtful behaviours
- Collect data and take screenshots of all offending screens
- Help your child block the offender
- Get in touch with the C4RE Teachers, YHs or Discipline Teachers
- If you notice that your child has a Chatgroup, without the presence of a trusted adult, do alert the C4RE Teachers.





Communication platforms







Parent Gateway

Student Handbook

Communication platforms

Email of C4RE Teachers

- sim_joo_sen@moe.edu.sg
- ong_tyng_tyng_ruth@moe.edu.sg

Other modes of communication

WhatsApp

School Contact Details

• General Office : 6922 9100

• Staffroom 1 : 6922 9124

• Staffroom 2 : 6922 9125

Do take note that you may not receive a reply immediately.

For urgent matters, please call General Office directly.



Every White Sandian, a success story